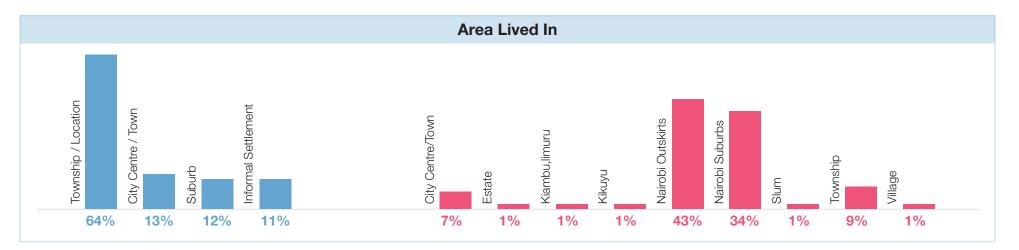


Type of Home					
Backyard dwelling / Room in someone's backyard	34%	0%			
A shared house / flat	28%	<b>43</b> %			
Shack / Informal structure	25%	27%			
A house or flat on my own or with just my family	10%	10 %			
I do not currently have a permanent home	3%	19%			
I live with my employer	1%	1%			
I am homeless	0%	0%			

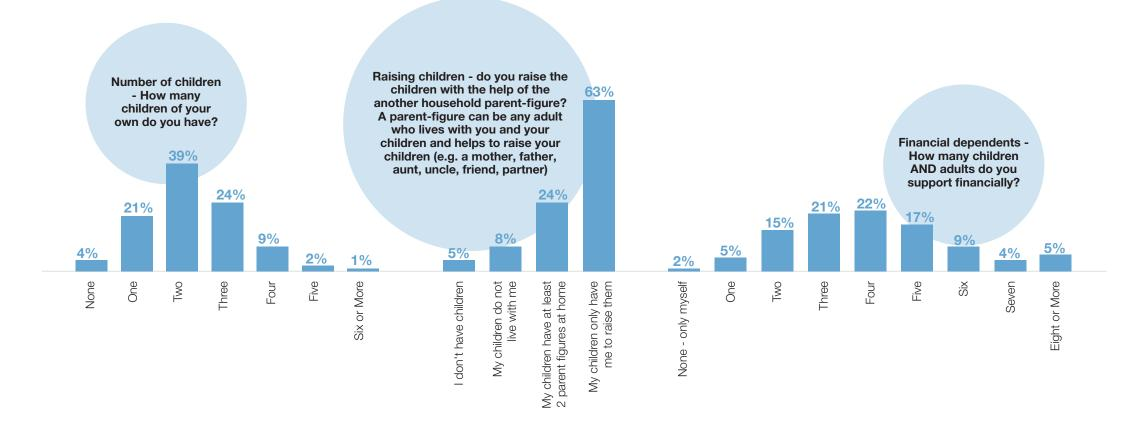




Age and gender of respondents					
Age bracket	Female	Male	Other or Prefer not say		
18 - 25	6.22%	0.85%	0%		
26 - 33	29.68%	2.06%	0.05%		
34 - 41	34.13%	2%	0.03%		
42 - 49	18.07%	0.98%	0%		
50 - 57	5.04%	0.36%	0.03%		
58 - 65	0.44%	0.08%	0%		
65+	0%	0%	0%		

### Age distribution of respondents

Age bracket	SA	KENYA
18 - 25	7.07%	31.43%
26 - 33	31.79%	35.71%
34 - 41	36.16%	24.29%
42 - 49	19.04%	7.14%
50 - 57	5.42%	1.43%
58 - 65	0.51%	0%
65+	0%	0%



Earnings <sup>1</sup> of domestic we	orkers	By Ge	ender	By Province		By primary role/(s)					
	ALL	Female	Male	Gauteng	wc	Other	Cleaning	Gardening	Childcare	Elderly care	Cooking
Less than R1500	17%	17%	21%	16%	15%	34%	17%	20%	11%	12%	12%
R1501 - R2000 a month	12%	12%	15%	12%	12%	15%	12%	15%	11%	12%	12%
R2001 - R2500 a month	11%	11%	8%	11%	12%	10%	11%	10%	9%	10%	11%
R2501 - R3000 a month	18%	18%	16%	18%	18%	17%	18%	16%	18%	18%	20%
R3001 - R4000 a month	23%	23%	22%	24%	23%	13%	23%	19%	26%	23%	23%
R4001 - R5000 a month	13%	12%	13%	13%	13%	7%	12%	14%	15%	15%	14%
R5001 - R6000 a month	5%	5%	3%	5%	5%	3%	5%	3%	6%	7%	7%
R6001 - R7000 a month	1%	1%	2%	1%	1%	0%	1%	2%	2%	1%	1%
R7001 - R8000 a month	0%	0%	0%	0%	0%	0%	0%	0%	0%	0%	0%
More than R8000 a month	0%	0%	0%	0%	0%	0%	0%	0%	0%	0%	0%

SA KE

**Notes:** <sup>1</sup>How much money do YOU earn on average per month as a domestic worker in 2021? Including tips, transport money, and any additional pay from your employer. If you are not currently working, how much were you earning when working as a domestic worker? Only include income from domestic work.

Additional Income

How much money do you receive from SASSA

grants on average per month in 2021? Include any

your household.

67%

15%

11%

4%

2%

1%

0%

0%

0%

How much money do YOU earn on average per month from OTHER work in 2021? Include all work that YOU do that is NOT domestic work.

I only earn money from domestic work	57%	R0 - Only one earning money in household
Less than R1500	12%	Less than R1000
R1501 - R2000 a month	6%	R1001 - R1500 a month
R2001 - R2500 a month	5%	R1501 - R2000 a month
R2501 - R3000 a month	6%	R2001 - R2500 a month
R3001 - R4000 a month	8%	R2501 - R3000 a month
R4001 - R5000 a month	4%	R3001 - R4000 a month
R5001 - R6000 a month	1%	R4001 - R5000 a month
R6001 - R7000 a month	0%	R5001 - R6000 a month
R7001 - R8000 a month	0%	R6001 - R7000 a month
More than R8000 a month	0%	More than R7000 a month

How much money do YOU receive from OTHER sources on average per month in 2021? Include any income that other members of your household contribute, and income from child maintenance, a private pension, or insurance policy payout. DO NOT include SASSA grant money.

<b>66</b> %	R0 - Does not receive any income from SASSA grants	
15%	Less than R500	
5%	R500 - R1000 a month	
3%	R1001 - R1500 a month	
2%	R1501 - R2000 a month	
3%	R2001 - R2500 a month	
3%	R2501 - R3000 a month	
1%	R3001 - R4000 a month	
1%	R4001 - R5000 a month	

0%

0%



	How much money do you receive from OTHER sources on average per month in 2021?		mone earn o per m OTHE	v much y do YOU n average onth from R work in 021?
l only earn money from domestic work		<b>63</b> %		<b>57</b> %
Less than KSH 6000		23%		<b>21</b> %
KSH 6000- KSH 9000 a month		9%		10%
KSH 9001 - KSH 12000 a month		0%		4%
KSH 12001 - KSH 15000 a month		1%		1%
KSH 15001 - KSH 18000 a month		1%		3%
KSH 18001 - KSH 21000 a month		0%		0%
KSH 21001 - KSH 24000 a month		0%		2%
KSH 24001 - KSH 27000 a month		3%		3%



Who do you owe money to (out of those with debt)



# How long will it take you to pay off your debt?





### Have you been vaccinated against COVID 19?







In a normal week (when you are working as a domestic worker), how many days of the week are you doing domestic work?

Between 3 to 4 hours 1 day a week 6% 2 days a week 11% Between 4 to 5 hours Between 5 to 6 hours 3 days a week 18% 4 days a week 13% Between 6 to 7 hours 5 days a week 30% Between 7 to 8 hours Between 8 to 9 hours 6 days a week 16% Less than 3 hours 7 days a week 7%

On the days you go to clients / employers, how many hours on average are you working for in the day?

More than 10 hours

3% 8% 15% 21% 33% 15% 1%

3%

In 2021, on average, how long is it taking you to get from home to your clients/employers?

Depression	143
Anxiety	58%
Unknown but diagnosed	24%
Trauma	3%
Bipolar	1%



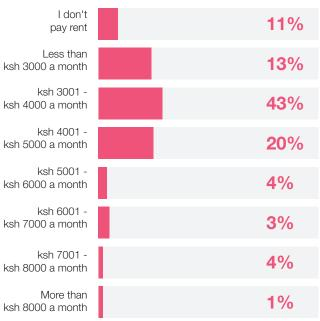
Notes: <sup>1</sup>How much money do YOU earn on average per month as a domestic worker in 2021? Including tips, transport money, and any additional pay from your employer. If you are not currently working, how much were you earning when working as a domestic worker? Only include income from domestic work.

#### Spend per month on TRANSPORT in 2021

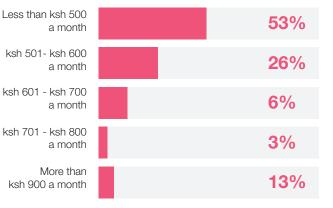
KE



### Spend per month on RENT in 2021



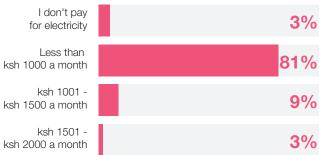
### Spend per month on DATA in 2021



### Spend per month on COOKING GAS in 2021



#### Spend per month on ELECTRICITY in 2021



#### ksh 2001 - ksh 2500 a month 1% | More than ksh 2500 a month 3%

	Kenya earnings <sup>1</sup>
Less than ksh 6000	24%
ksh 6001 - ksh 9000 a month	27%
ksh 9001 - ksh 12000 a month	33%
ksh 12001 - ksh 15000 a month	6%
ksh 15001 - ksh 18000 a month	4%
ksh 18001 - ksh 21000 a month	1%
ksh 21001 - ksh 24000 a month	1%
More than ksh 27000 a month	3%

Konva parnings1

#### Spend per month on FOOD in 2021

Less than ksh 3000 a month	23%
ksh 3001 - ksh 4500 a month	<b>36</b> %
ksh 4501 - ksh 5000 a month	31%
ksh 5001 - ksh 10000 a month	6%
ksh 10001 - 15000 a month	4%
ksh 15001 - ksh 20000 a month	

# Experience of COVID-19 Non-Nationals Kenya

	SA Total	SA Nationals	Non-Nationals	Kenya
Did you get tested for COVID at any point?				
Yes	66%	63%	63%	77%
Νο	34%	37%	37%	23%
IF tested for COVID, did it cost you anything?				
My test was free	88%	94%	83%	89%
I paid something for my test	12%	6%	17%	11%
Did you get sick with COVID at any point?				
Yes	7%	7%	8%	
Νο	91%	92%	90%	N/A
Prefer not to answer	2%	1%	2%	
Do you know anyone who passed away because of COVID? (multiple responses allowed)				
Νο	45%	45%	45%	46%
Yes, someone in my community	24%	25%	24%	<b>42</b> %
Yes, someone in my extended family	12%	12%	12%	10%
Yes, someone in my immediate family	5%	4%	5%	1%
Yes, a friend	6%	5%	6%	17%
Have you been vaccinated against COVID-19?				
Yes / already vaccinated	75%	75%	76%	
Νο	20%	21%	19%	N/A
I'm undecided	5%	4%	5%	

How do those that say their mental health has been negatively affected, take care of thereof

Going to church / Spending time with your minister or religious community	34%	Unemployment
Spending time with friends or family	31%	Debt / Financial Stress
Exercise / Spend time outdoors	26%	Family Problems
Nothing (I don't do any- thing specific to take care of my mental health)	16%	Domestic Abuse
Volunteering to help others	7%	Housing / Threat of losing your home
Taking medication	8%	Crime
Seeing a mental health specialist (like a therapist or psychologist)	3%	Community Violence

What negatively impacts your mental health THE MOST?

47%

25%

19%

2%

2%

2%

3%



If you have been diagnosed with a mental illness by a nurse or mental health professional in the past year, what diagnosis did you receive? (multiple options allowed)

Depression	63%
Anxiety	<b>16</b> %
Unknown but diagnosed	13%
Trauma	6%
Bipolar	0%
Alcohol abuse	1%
Schizophrenia	0%
Drug abuse	0%



### Employment

Yes, but I lost my job in the last year (since April 2021) Yes, I am currently employed as a domestic worker

25% 75%

#### Tenure

1 to 3 years	41%
3 months to a year	22%
3 to 5 years	17%
Less than 3 months	<b>6%</b>
More than 5 years	14%

### **Emigration/Semigration**

I don't know where they moved	11%
They moved overseas	<b>48%</b>
They moved to a different city in South Africa	33%
They moved to another place in the same city	7%
Not Answered	1%

### Why did you lose your job in the last year

I chose to leave my job because of how my employer	
treated me (poor treatment or abuse)	4%
I chose to leave my job because of my health	2%
I chose to leave my job for other personal reasons	4%
I chose to leave my job to take care of a relative or child	<b>6%</b>
I lost my job for a different reason (please specify)	<b>15%</b>
I reached retirement age	0%
I was dismissed by my employer	8%
My employer could not afford to pay me	<b>24%</b>
My employer moved home	<b>28%</b>
Not answered	10%

### Dismissal

SA	KE	Job	LOSS (cont)

Notice	Count of Respondent ID
1 to 3 years	44%
I was given less than 1 month's notice	10%
I was given more than 1 month's notice	18%
I was given one week's notice	4%
I was not given any notice	12%
3 months to a year	21%
I was given less than 1 month's notice	4%
I was given more than 1 month's notice	6%
l was given one week's notice	3%
I was not given any notice	8%
3 to 5 years	19%
l was given less than 1 month's notice	4%
I was given more than 1 month's notice	6%
I was given one week's notice	3%
I was not given any notice	8%
More than 5 years	16%
I was given less than 1 month's notice	3%
I was given more than 1 month's notice	9%
I was given one week's notice	1%
I was not given any notice	4%
Grand Total	100%

Compensation	
<ul> <li><b>1 to 3 years</b></li> <li>No, I received no compensation</li> <li>Other (please specify)</li> <li>Yes, I receive a pension from my employer or from a private pension fund</li> <li>Yes, I received one payment from my previous employer</li> <li>Yes, my previous employer is still paying me</li> <li>Yes, my previous employer kept paying me for a period, but has now stopped</li> </ul>	<b>44%</b> 18% 2% 1% 17% 0% 6%
<b>3 months to a year</b> No, I received no compensation Other (please specify) Yes, I receive a pension from my employer or from a private pension fund Yes, I received one payment from my previous employer Yes, my previous employer kept paying me for a period, but has now stopped	<b>21%</b> 10% 2% 0% 7% 2%
<b>3 to 5 years</b> No, I received no compensation Other (please specify) Yes, I receive a pension from my employer or from a private pension fund Yes, I received one payment from my previous employer Yes, my previous employer kept paying me for a period, but has now stopped	<b>19%</b> 8% 1% 6% 3%
More than 5 years No, I received no compensation Other (please specify) Yes, I receive a pension from my employer or from a private pension fund Yes, I received one payment from my previous employer Yes, my previous employer kept paying me for a period, but has now stopped	<b>16%</b> 5% 1% 1% 6% 4%
Grand Total	100%



Employment	
Yes, but I lost my job due to COVID 19	24%
Yes, but I lost my job due to other reasons	44%
Yes, I am currently employed	31%

### Tenure

1 to 3 years	47%
3 months to a year	<b>26%</b>
3 to 5 years	13%
Less than 3 months	4%
More than 5 years	10%

### **Emigration/Semigration**

I don't know where they moved	10%
They moved overseas	10%
They moved to a different city in Kenya	<b>70%</b>
They moved to another place in the same city	10%
Not Answered	0%

### Why did you lose your job in the last year

I chose to leave my job because of how my employer	
treated me (poor treatment or abuse)	7%
I chose to leave my job because of my health	<b>6%</b>
I chose to leave my job for other personal reasons	<b>20%</b>
I chose to leave my job to take care of a relative or child	1%
l lost my job for a different reason (please specify)	11%
I reached retirement age	0%
I was dismissed by my employer	3%
My employer could not afford to pay me	<b>23%</b>
My employer moved home	<b>29%</b>
Not answered	0%

### Dismissal

I do not believe that I was dismissed for a valid reason I often could not go to work	50% 0%
I struggled to get to work on time	<b>50%</b>
I was dismissed for a different valid reason	0%
My employer was unhappy with the quality of my work	0%
Not Answered	0%

Notice	Count of Respondent ID
1 to 3 years	41%
I was given less than 1 month's notice	14%
I was given more than 1 month's notice	18%
I was given one week's notice	0%
I was not given any notice	9%
3 months to a year	32%
I was given less than 1 month's notice	5%
I was given more than 1 month's notice	9%
I was given one week's notice	5%
I was not given any notice	14%
3 to 5 years	23%
I was given less than 1 month's notice	5%
I was given more than 1 month's notice	9%
I was given one week's notice	0%
I was not given any notice	9%
More than 5 years	5%
I was given less than 1 month's notice	0%
I was given more than 1 month's notice	0%
I was given one week's notice	0%
I was not given any notice	5%

Compensation 1 to 3 years 41% No, I received no compensation 14% Other (please specify) 0% Yes, I receive a pension from my employer or from a private pension fund 5% Yes, I received one payment from my previous employer 23% Yes, my previous employer is still paying me 0% Yes, my previous employer kept paying me for a period, but has now stopped 0% 3 months to a year 32% No, I received no compensation 23% Other (please specify) 0% Yes, I receive a pension from my employer or from a private pension fund 0% Yes, I received one payment from my previous employer 5% Yes, my previous employer kept paying me for a period, but has now stopped 5% 23% 3 to 5 years No, I received no compensation 14% Other (please specify) 0% Yes, I receive a pension from my employer or from a private pension fund 5% Yes, I received one payment from my previous employer 5% Yes, my previous employer kept paying me for a period, but has now stopped 0% More than 5 years 5% No, I received no compensation 0% Other (please specify) 0% Yes, I receive a pension from my employer or from a private pension fund 0% Yes, I received one payment from my previous employer 5% Yes, my previous employer kept paying me for a period, but has now stopped 0%

SA LOSS (cont)

**Grand Total** 

**Grand Total** 



Do you experience abuse at home?	
I would not like to answer questions about abuse in my home	5%
No	90%
Yes	5%

Have you ever suffered from sexual abuse from your partner or from any other person in your household?	Female	Male	Total
I would prefer not to say	1%	17%	2%
No	75%	<b>58%</b>	73%
Yes	25%	25%	25%

Have you ever suffered from verbal abuse from your partner or from any other person in your household?	Female	Male	Total
I would prefer not to say	4%	17%	5%
No	<b>19%</b>	<b>25%</b>	20%
Yes	77%	<b>58%</b>	<b>75%</b>

Have you ever suffered from physical abuse from your partner or from any other person in your household?	Female	Male	Total
I would prefer not to say	3%	8%	3%
No	<b>41%</b>	<b>50%</b>	41%
Yes	57%	<b>42%</b>	<b>56%</b>